

Siskiyou County 2020 Annual Crop & Livestock Report



COUNTY OF SISKIYOU Department of Agriculture

525 South Foothill Drive • Yreka, California 96097-3036 • (530) 841-4025 • FAX (530) 842-6690 JAMES E. SMITH

Agricultural Commissioner Sealer of Weights and Measures AIR POLLUTION CONTROL OFFICER ANIMAL CONTROL OFFICER

Karen Ross, Secretary

California Department of Food and Agriculture

&

The Honorable Board of Supervisors, Siskiyou County Supervisor Brandon Criss, District 1 Supervisor Ed Valenzuela, District 2 Supervisor Michael Kobseff, Chair, District 3 Supervisor Lisa Dixon, District 4 Supervisor Ray Haupt, Vice Chair, District 5

In accordance with the provisions of Section 2279 of the California Food and Agricultural Code, I am pleased to submit the Siskiyou County Annual Crop and Livestock Report for 2020. This report represents estimated acreage, yield, and gross value of Agriculture products in Siskiyou County.

The gross agricultural receipts for 2020 totaled \$375,632,967. This represents an increase of \$27,171,675 from the 2019 growing season. Even with a reduction in acreage, nursery crops continue to be the largest contributor to Siskiyou County's agriculture production, with \$157,808,250 in value, and accounts for \$9,058,330 of the 2020 increase.

Moderate to severe drought conditions affected agriculture production in 2020; irrigation water was limited, fallowed acres increased, the short irrigation season impacted yield and quality, and massive wildfires burned up rangeland and timber.

The figures contained in this report represent gross values only, and do not reflect a net return to the producer or the cost of production, nor do they reflect any one individual operation since the entire county is the smallest unit measured for any particular commodity.

I sincerely appreciate the efforts and cooperation of all the agricultural interests which provided production information. I especially thank the department staff for compiling and producing this informative publication.

Respectfully submitted,

JAMES E SMITH Agricultural Commissioner/Sealer of Weights and Measures

Siskiyou County Department of Agriculture

Table of Contents

4 About Siskiyou County 5 Siskiyou County Overview 6 Federal Lands Within Siskiyou County 7 Siskiyou County Crop & Livestock Summary **8 Timber Production 9 Wildfire Impacts 10 Field Crops Production** 11 Seed Production & Fallowed Acres **12 Organic Production 13 Nursery Production** 14 Livestock Production and Milk & Wool **15 Inventories of Livestock & Poultry 16 Fruit & Vegetable Production 17 Sustainable Agriculture 18 Weights and Measures** 19 Staff 20 Back Page Agricultural Commissioner

MISSION STATEMENT

We are charged with promoting and protecting the agricultural industry of Siskiyou County. We ensure that the consumer has confidence that they receive accurate weight and measure in the market place. We protect the environment and the citizens of the county through our environmental and natural resource protection, consumer and industry protection, and animal control programs.

Siskiyou County has a rich farming and ranching heritage with many fourth and fifth generation operators. Livestock and field crops are the most common agricultural type of production in the county. Strawberry nursery production has recently become one of the county's most valuable crops with plants exported to many countries worldwide.

We are committed to serving and protecting Siskiyou County's agricultural industry as well as the County's unique and diverse landscape.



*Cover Photos Courtesy of Mel Fetcher

About Siskiyou County

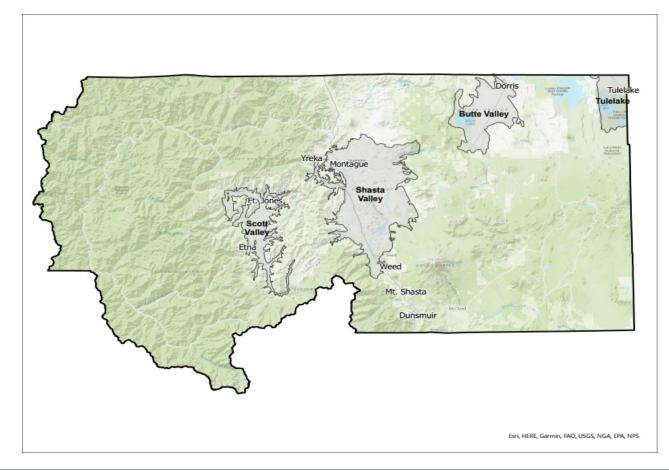
Siskiyou County is located in inland northern California, adjacent to the Oregon border. As the fifth largest county in California by area, Siskiyou County features spectacular natural beauty and scenic cities and towns including Yreka--the County Seat, Mt. Shasta, Weed, Dunsmuir, McCloud and Tulelake as well as Butte Valley, Scott Valley, Shasta Valley and the Klamath River Corridor. Greater than 60% of the land within the County is currently managed by agencies of the Federal and State governments. These include: The U.S. Forest Service; Bureau of Land Management; U.S. Fish and Wildlife Service; and California Department of Fish and Game. These lands are maintained in various National Forests; Parks; Wilderness Areas; National Grasslands; National Wildlife Refuges; and State Wildlife Areas. Next to the Appalachian region, Siskiyou County is one of the most ecologically diverse regions in the world. It sites the "meeting" of several western mountain ranges and the transitional mixing of various habitat types. Geographically, it has considerable vertical variance in elevation, hydrological and soil conditions. Portions of the County are heavily influenced by volcanic forces. Siskiyou County also has several areas that were unaffected by ancient glacial flooding. Siskiyou County is the fifth largest county by area and the population as of 2010 was 44,962 which is roughly a 11,000 population increase since 1970. The origin of the name Siskiyou is not known. In one version it is Chinook jargon for "bob-tailed horse." In another it comes from the French name Six Callioux meaning "six stones" and that Stephen Meek, an early Hudson Bay Company trapper used the name for a Klamath River crossing near Hornbrook.



Siskiyou County Overview

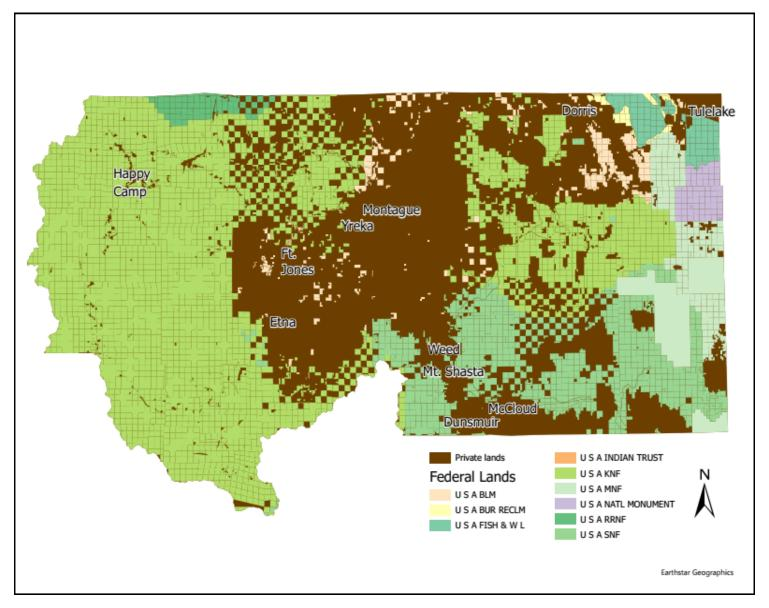
County Seat	Yreka
Population (2012)	44,154
Total appraised value (2014)	\$4,333,767,948
Area of county (square miles)	6,287
Acres in county	4,038,843
Land in farms (acres)	1,153,246
Cropland acres	210,000
Irrigated acres	138,000
Rangeland (woodland and forest acres)	2,525,216
Urban areas (acres)	12,381
County road miles	1,398
State highway miles	325
Incorporated cities:	
Yreka, Montague, Etna, Fort Jones, Weed, Mount Shasta, Dunsm	nuir, Dorris, Tulelake
Major Farming Areas: Shasta Valley, Scott Valley, Butte Valley, Tu	ulelake
Major rivers: Klamath, Shasta, Scott, Sacramento, Salmon	
Railroads: Union Pacific, Central Oregon and Pacific Railroad	
Sources of information:	
Siskiyou County Assessors Office, Siskiyou County Department of Public Works	
University of California Cooperative Extension, CalTrans	

Siskiyou County Department of Agriculture

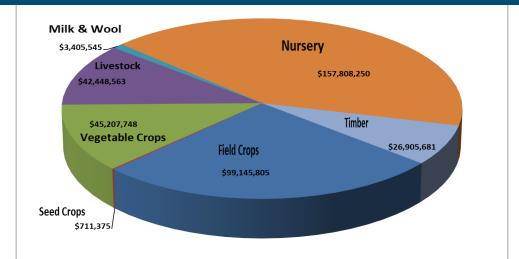


Federal Lands Within Siskiyou County

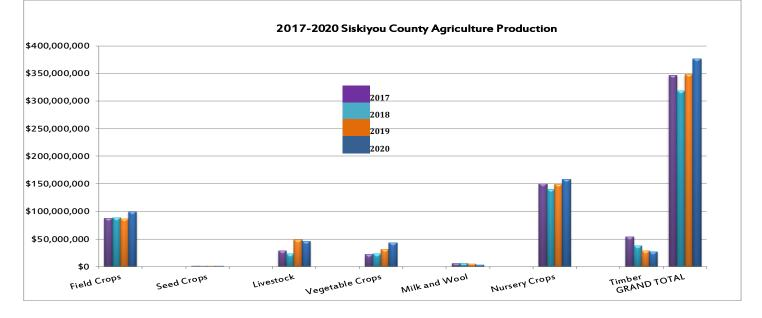
Federal Entity	Sum of Acres
U S A BLM	79,345
U S A BUR RECLM	13,055
U S A FISH & W L	59,640
U S A INDIAN TRUST	291
U S A KNF	1,701,298
U S A MNF	102,521
U S A NATL MONUMENT	43,271
U S A RRNF	43,334
U S A SNF	418,129
Grand Total	2,460,885



Siskiyou County Crop and Livestock Summary



COMPARSION SUMMARY									
	2017	2018	2019	2020					
Field Crops	\$87,409,497	\$87,564,494	\$85,796,035	\$99,145,805					
Seed Crops	\$239,263	\$418,000	\$738,838	\$711,375					
Livestock	\$28,638,880	\$23,323,240	\$47,946,902	\$45,207,748					
Vegetable Crops	\$21,721,776	\$23,445,150	\$31,741,243	\$42,448,563					
Milk and Wool	\$5,803,480	\$5,977,385	\$4,535,784	\$3,405,545					
Nursery Crops	\$149,580,232	\$140,084,977	\$148,749,920	\$157,808,250					
Timber	\$53,336,097	\$37,491,337	\$28,952,571	\$26,905,681					
GRAND TOTAL	\$346,729,225	\$318,304,583	\$348,461,292	\$375,632,967					





Timber Production

Year	Production/Million Board Feet	Value
2020	144,021	\$26,905,681
	·	
2019	206,364	\$28,952,571
2018	212,879	\$59,514,896
2017	208,745	\$48,396,383
2016	199,787	\$37,491,337
2015	249,143	\$53,336,097

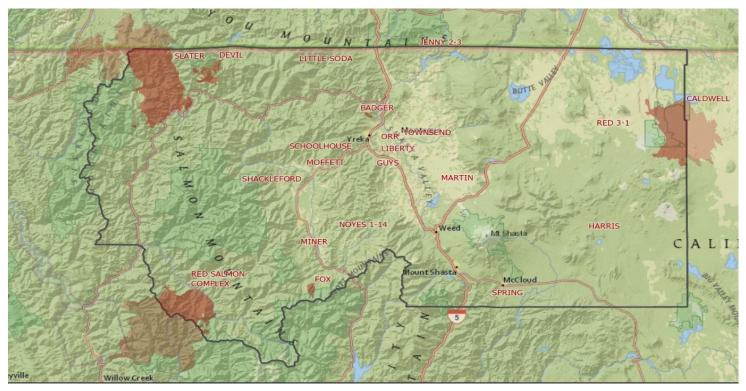


Wildfire Impacts

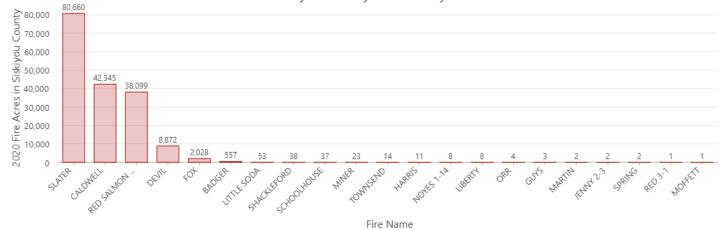
Fire Name	Acres Burned	Million Board Feet (MBF)	Value/MBF	Timber Loss Estimate
Slater Fire	80660			
Cladwell	42345			
Red Salmon	34099			
Devil	8872			
Fox	2028			
Badger	557			
TOTAL	168561	4700	\$187	\$878,900,000,000

*Little Soda, Shacklesford, Schoolhouse, Miner, Townsend, Harris, Noyes 1-14, Liberty, Orr, Guys, Martin, Jenny 2-3, Spring, Red 3-1, Moffett

**2020 Values



2020 Siskiyou County Wildfires by Fire Name



Field Crop Production

Сгор	Year	Harvested Acreage	Production Per Acre	Total	Unit	Price/Unit	Total
Alfalfa Hay	2020	32,900	6.33	208,257	Ton	\$206.00	\$42,900,942.00
	2019	32,700	6.25	204,375	Ton	\$180.00	\$36,787,500.00
Organic Alfalfa Hay	2020	2,100	5.25	11,025	Ton	\$255.00	\$2,811,375.00
	2019	1,900	5.00	9,500	Ton	\$245.00	\$2,327,500.00
Other Hay*	2020	17,500	4.50	78,750	Ton	\$225.00	\$17,718,750.00
	2019	15,400	4.50	69,300	Ton	\$240.00	\$16,632,000.00
Organic Grain/Forage/Hay	2019	3,000	4.00	12,000	Ton	\$260.00	\$3,120,000.00
	2019	3,000	4.00	12,000	Ton	\$260.00	\$3,120,000.00
Oats	2020	671	2.75	1,845	Ton	\$212.00	\$391,193.00
	2019	602	2.75	1,656	Ton	\$170.00	\$281,435.00
Barley	2020	2,850	2.35	6,698	Ton	\$170.00	\$1,138,575.00
,	2019	2,790	3.00	8,370	Ton	\$190.00	\$1,590,300.00
Organic Barley	2020	2,840	2.15	6,106	Ton	\$270.00	\$1,648,620.00
-	2019	1,580	2.40	3,792	Ton	\$300.00	\$1,137,600.00
All Wheat	2020	13,000	3.60	46,800	Ton	\$205.00	\$9,594,000.00
	2019	9,650	3.30	31,845	Ton	\$165.00	\$5,254,425.00
Organic Wheat	2020	5,000	2.60	13,000	Ton	\$275.00	\$3,575,000.00
	2019	3,000	2.75	8,250	Ton	\$355.00	\$2,928,750.00
Rye/Triticale	2020	750	0.90	675	Ton	\$220.00	\$148,500.00
	2019	700	0.90	630	Ton	\$230.00	\$144,900.00
Organic Rye Hay	2020	90					\$12,500.00
	2019	90					\$12,500.00
Pasture - Irrigated	2020	75,000	5 AUM/A	\$15/AUM	Acre	\$75.00	\$5,625,000.00
	2019	75,000	5 AUM/A	\$14/AUM	Acre	\$70.00	\$5,250,000.00
Organic Pasture Irrigated	2020	12,500	4 AUM/A	\$30/AUM	Acre	\$128.00	\$1,600,000.00
organie i ustare i rigatea	2019	12,500	4 AUM/A	\$30/AUM	Acre	\$120.00	\$1,500,000.00
Pasture - Non Irrigated	2020	145,000	2.0 AUM/A	\$15.50/AUM	Acre	\$15.00	\$4,495,000.00
Tusture Non Inigated	2019	145,000	2.0 AUM/A	\$15.50/AUM	Acre	\$15.00	\$4,495,000.00
Organic Non-Irrigated Pasure	2020	3,500	1.6AUM/A	\$18/AUM	Acre	\$21.00	\$100,800.00
Organic Non-Ingaleu Pasure	2019	3,500	1.6AUM/A	\$18/AUM	Acre	\$21.00	\$100,800.00
Rangeland Pasture	2020	445,000			Acre	\$3.00	\$1,335,000.00
Rangelanu Pasture	2019	445,000			Acre	\$3.00	\$1,335,000.00
Mint	2020	265	85.00	22,525	Lb	\$22.00	\$495,550.00
Mint	2019	510	87.00	44,370	Lb	\$22.50	\$998,325.00
Dryland Crops **	2020						\$2,000,000.00
Dryland Crops	2019						\$1,500,000.00
Misc. Crops***	2020						\$375,000.00
wise. crops	2019						\$350,000.00
Mico Organia Crone	2020						\$60,000.00
Misc. Organic Crops	2019						\$50,000.00
Total Field Crans	2020	761,966					\$99,145,805.00
Total Field Crops	2019	752,922					\$85,796,035.00

* Grass alfalfa, grain hay, grass hay

** Triticale, alfalfa, barley, wheat, forage hay

*** Stubble pasture, straw & silage, wild rice, forage mix

Seed Production



Grain Harvest

Сгор	Year	Harvested Acreage	Production Per Acre	Total	Unit	Value Per Unit	Total
Detateor	2020	90	325.00	29,250.00	Cwt	\$13.00	\$380,250.00
Potatoes	2019	90	325.00	29,250.00	Cwt	\$14.00	\$409,500.00
Duo	2020	150	1.50	225.00	Ton	\$270.00	\$60,750.00
Rye	2019	105	1.50	157.50	Ton	\$265.00	\$41,737.50
Triticalo	2020	100	2	175.00	Ton	\$245.00	\$42,875.00
Triticale	2019	30	2	52.50	Ton	\$240.00	\$12,600.00
Wheat (all)	2020	250	3.25	812.50	Ton	\$280.00	\$227,500.00
Wheat (all)	2019	250	4.00	1,000.00	Ton	\$275.00	\$275,000.00
ΤΟΤΑΙ	2020						\$711,375.00
TOTAL	2019						\$738,837.50

Fallowed Acres

Soil Fume/Preplant	2020	5220	Acres
	2019	5593	Acres
Tulelake Irrigation District	2020	2620	Acres
	2019	1100	Acres
Drought Fallow	2020	4000	Acres
	2019	1510	Acres



Fallow Fields

Organic Production

Сгор	Year	Total	Units	Value
Fruit & Nuts*	2020	5	Acres	\$9,000.00
Fruit & Nuts	2019	5	Acres	\$9,500.00
Tea Leaves	2020	5	Acres	\$130,000.00
	2019	5	Acres	\$140,000.00
Onions	2020	1	Acres	\$2,700.00
Onions	2019	1	Acres	\$3,000.00
Potato	2020	1,142	Acres	\$3,652,000.00
Fotato	2019	1,412	Acres	\$5,140,000.00
Oats	2020	610	Acres	\$285,000.00
Oats	2019	610	Acres	\$285,000.00
Rye	2020		Acres	\$2,000.00
куе	2019		Acres	\$1,700.00
Greenhouse Products	2020	43,560	Sq Ft	\$20,000.00
Greenhouse Products	2019	43,560	Sq Ft	\$20,000.00
Nectarine	2020	1	Acres	\$15,000.00
Nectanite	2019	1	Acres	\$15,000.00
Peach	2020	5	Acres	\$84,000.00
Fedch	2019	5	Acres	\$84,000.00
Winter Squash	2020		Acres	\$8,000.00
	2019		Acres	\$8,300.00
Garlic	2020	30	Acres	\$120,000.00
Ganic	2019	0	Acres	\$250.00
Apples	2020	26	Acres	\$38,000.00
Appies	2019	26	Acres	\$37,000.00
Carrots	2020	1	Acres	\$26,000.00
Carrots	2019	1	Acres	\$2,675.00
Misc Crops > 1 Acre	2020	85	Acres	\$75,000.00
Mise crops > 1 Acre	2019	85	Acres	\$75,000.00
TOTAL	2020			\$684,700.00
ISIAL	2019			\$541,425.00

*Acres included previous production



Mint Harvest

Nursery Production

ltem	Year	Quantity Sold By Producers	Unit	Value Per Unit		Total
Christmas Trees	2020	20,000	Linear Feet	0.60		\$12,000.00
Christinas frees	2019	29,450	Linear Feet	0.60		\$17,670.00
Sassanal Croopory*	2020	15,000	Each	\$14.00		\$210,000.00
Seasonal Greenery*	2019	15,000	Each	\$14.00		\$210,000.00
Strawberry Plants	2020	2,450	acres	375,000 per acre	per \$155.001,000 per	\$142,406,250.00
	2019	2,380	acres	400,000 per acre	\$140.001,000	\$133,280,000.00
Organic Strawberry Plants	2020	6.6		275,000 per acre	per \$220.001,000 per	\$399,300.00
	2019	4.6		270,000 per acre	\$205.001,000	\$254,610.00
Raspberry Plants	2020 2019	565,000 470,000 580,000 485,000	Roots/lbs Canes/1000 Roots/lbs Canes/1000	\$13.50		\$7,768,750.00 \$411,250.00 \$7,830,000.00 \$412,250.00
Misc. Nursery Prod- ucts**	2020 2019					\$7,000,000.00 \$7,000,000.00
TOTAL	2020 2019					\$157,808,250.00 \$148,749,920.00

* Value adjusted to reflect reported totals

**Bedding plants, flowers/shrubs, conifer seedlings for reforestation



Livestock Production



BEEF: BUSY CONVERTING GRASS TO FOOD

ltem	Year	No.Head	Live Weight	Unit	Value Per Unit	Total
Bulls	2020	1,285	19,275.00	Cwt	80	\$1,542,000.00
	2019	1,260	18,900.00	Cwt	85	\$1,606,500.00
Cows	2020	32,130	385,560.00	Cwt	59	\$22,748,040.00
	2019	31,500	378,000.00	Cwt	62	\$23,436,000.00
Steers & Heifers	2020	25,700	179,900	Cwt	109	\$19,609,100.00
	2019	25,200	176,400	Cwt	118	\$20,815,200.00
Sheep and Lambs						
	2020	8,620	13,792	Cwt	74	\$1,020,608.00
	2019	8,710	13,936	Cwt	128	\$1,785,201.60
Misc. Poultry & Livestock*	2020					\$288,000.00
	2019					\$304,000.00
TOTAL	2020					\$45,207,748.00
	2019					\$47,946,901.60

*Apiary products, buffalo, eggs, fryers, goats, hens, hogs, horses, llamas, mules, pigs, rabbits, venison.

Milk & Wool

Year	Production	Unit	Value per Unit	Value Total
2020	200,000	Cwt	\$16.90	\$3,380,000.00
2019	300,000	Cwt	\$15.02	\$4,506,000.00
2020	13,100	Lb	\$1.95	\$25,545.00
2019	13,600	Lb	\$2.19	\$29,784.00
2020				\$3,405,545.00
2019				\$4,535,784.00
	2020 2019 2020 2019 2020	2020 200,000 2019 300,000 2020 13,100 2019 13,600 2020 13,100	2020 200,000 Cwt 2019 300,000 Cwt 2020 13,100 Lb 2019 13,600 Lb 2020	Year Production Unit 2020 200,000 Cwt \$16.90 2019 300,000 Cwt \$15.02 2020 13,100 Lb \$1.95 2019 13,600 Lb \$2.19 2020 Unit State State

Inventories Of Livestock & Poultry

	Jan. 1				
	2016	2017	2018	2019	2020
Cattle and calves (all)	51500	52050	52,600	52,100	53,150
Organic Cattle	990	980	990	990	1,010
Milk cows 2 years and over	900	900	900	970	970
Dairy heifers on feed	1680	1640	1,640	1,655	1,100
Sheep and lambs	4310	4265	4,180	3,957	3,900
Goats	2700	2680	2,720	2,200	2,100
Hogs and pigs (all)	375	375	380	425	450
Horses and mules (all)	11850	11800	11,900	11,500	11,600
Hens and pullets of laying age	625	625	630	4,329	4,400





Fruit & Vegetable Production

Сгор	Year	Harvested Acreage	Production Per Acre	Total	Unit	Value Per Unit	Total
Carrots	2020	345.00	1,350.00	465,750	Sacks	\$2.70	\$1,257,525.00
	2019	357.00	1,350.00	481,950	Sacks	\$2.65	\$1,277,167.50
Organic Potatoes	2020	830.00	400.00	332,000	Cwt.	\$11.00	\$3,652,000.00
	2019	1,145.00	390.00	446,550	Cwt.	\$11.50	\$5,135,325.00
Detetees	2020	2,690.00	475.00	1,277,750	Cwt.	\$8.40	\$10,733,100.00
Potatoes	2019	2,500.00	470.00	1,175,000	Cwt.	\$9.50	\$11,162,500.00
Dehydrator Onions	2020	2,650.00	575.00	1,523,750	Cwt.	\$8.75	\$13,332,812.50
	2019	1,380.00	575.00	793,500	Cwt.	\$8.75	\$6,943,125.00
the second tab	2020	170.00	2.50	425	Cwt.	\$525.00	\$223,125.00
Horseradish	2019	170.00	2.50	425	Cwt.	\$525.00	\$223,125.00
Misc. Other Crops*	2020			0			\$7,100,000.00
	2019			0			\$6,750,000.00
Misc. Other Organic Crops**	2020						\$6,150,000.00
	2019						\$250,000.00
TOTAL	2020						\$42,448,562.50
	2019						\$31,741,242.50

*Apples, beans, berries, cherries, endive, garlic herbs, large gardens, melons, mushrooms, onions, peaches, pears, squash, sweet corn, tomatoes, wine grapes, mixed greens.

** Strawberries, onions, asparagus, green house products, nectarine, peach, winter squash , garlic, apples.



Sustainable Agriculture

BIOLOGICAL CONTROL	AGENT/MECHANISM	PROGRAM SIZE
Yellow Star Thistle	Seed Head Weevil	Established
Centaurea solstitialis	Bangasternus orientalis	
	Peacock Fly	Wide spread
	Chaetorellia australis	
	False Peacock Fly	Wide spread
	Chaetorellia syccinea	
	Seed Head Fly	Wide spread
	Urophora sirunaseva	
States And NAME	Hairy Weevil	Established
	Eustanopus villosus	
Russian Knapweed	Gall Midge	Released (4 sites) survival undetermined
Rhaponticum repens	Jaapiella ivannikovi	
	Gall Wasp	Released (6 Sites) survival undetermined
	Aulacidae acroptilonicais	
Leafy Spurge	Flea Beetles	Maintained with survival at 1 sites
Euphorbia esula	Apthona lacertosa	
ALL SALAN SEAL	Longhorned Beetles	Established with survival at 1 sites
	Oberea erythrocephala	Manuel State Without Cart.
Musk Thistle	Seed Head Weevil	Established
Carduus nutans	Rhinocyllus conicus	
Canada Thistle	Stem-mining Weevil	Survival and spread 1 sites
(cirsium arvense)	Ceutorhynchus litura	Additional release 1 site
St. Johnswort/Klamathweed	Inchworm/Caterpillar-Moth	Released (2 sites) survival undetermined
Hypericum perforatum	Aplocera plagiata	
	Klamath Weed Beetle	Wide Spread/Established
	Chrysolina Quadrigemina and	
	Chrysolina hyperici	All Legel Line March
PEST ERADICATION	AGENT/MECHANISM	PROGRAM SIZE
Noxious Weeds	Herbicides/Mechanical	11,657 sites, 848 properties, 1760 acres treated
	1 1 1 1 1 1 1 1 1 1 1 1 1 1 1 1 1 1 1	26 weed species, including 3 new species
Roadside Control	Herbicides	Treated 1,988 miles
PEST DETECTION	NUMBER OF TRAPS	PROGRAM SIZE
Gypsy Moth	330	Throughout county
Japanese Beetle	5	Urban areas
European Pine Shoot Moth	5	Throughout county
Light Brown Apple Moth	17	Butte Valley Nursery Production Areas
Marmorated Stink Bug	1	Yreka
PEST EXCLUSION		
	127 chipmonts inspected	
Nursery stock and seed*	127 shipments inspected	
Phytosanitary Certificates	80 Issued	A PART AND AND A PART
Nursery Stock Field Inspection	3,043.99 acres inspected	AN AN ALL AND

*008's Included in total

Weights & Measures

Our Siskiyou County Weights and Measures inspector tests a large variety of devices for accuracy; from small capacity scales used at your local farmers markets to vehicle scales for hay haulers. Any device that weighs or measures must be accurate before they can be placed into commercial use. That's where our inspector comes in. He ensures their accuracy and that they are approved for their specific use. If the device passes inspection, the inspectors places a county seal that is visible to consumer. When you see this sticker on your local grocery store scale or gas pump, you can be assured you are being sold an honest weight or measure.



DEVICE TYPE	<u>QUANTITY</u>
LPG Meters	41
Vapor Meters	1061
Electric Meters	472
Taxi Meters	2
Vehicle Meters	37
Computing Scales	136
Counter Scales	42
Hanging Scales	11
Platform Scales	26
Livestock Scales	67
Vehicle Scales	45
Gas Dispensers	895
Retail Other	11
Meat Beam	6
Hoppers	13
Wire/Cord	11

Staff

Agricultural Commissioner/Sealer Weights and Measures

James E. Smith

Senior Deputy Agricultural Commissioner

Tony Orr Jodi Aceves

Deputy Sealer of Weights & Measures

Larry Hicks (Retired end of year)/ Matthew Barber

Deputy Agricultural Commissioner

Carolyn Gorden

Ag & Standards Technician

Gary Bonham

Agriculture Inspector

Coleman Fitzgerald (Resigned)/ Waylon Moore

Vegetation Control Supervisor

Dustin Johnson (Resigned)/ Daryl Lara

Chief Animal Control Officer

18

Terry Layton

Animal Control Officer

Kelly Erickson, Ralph Billingsley

Animal Shelter Technician

Stephanie Hoffman

County Predatory Trappers

Dennis Moyles Cody Von Saltza

Executive Secretary

Elizabeth Sousa

Fiscal Technician

Kathy Hughes

GIS Specialist

Isidro Barela

Detection Trapper

Renee Tickner

Seasonal Noxious Weed Eradication Crew

Wayne White Travis Jackson Jim Glenn Skylar Lane Justin Topp Blake Chitwood Rob Landsdom Hunter Scott



James E. Smith Agricultural Commissioner Sealer of Weights and Measures 525 S Foothill Drive Yreka, CA 96097 www.co.siskiyou.ca.us/agriculture